# Ideal Work&WashStation<sup>™</sup> 4D THEGALLEY

## IWW-4-D-WA



#### American Black Walnut / Graphite Resin

IWW-4-D-GT



Graphite Wood Composite / Graphite Resin+

## IWW-4-D-BA



#### Natural Golden Bamboo / Exclusive Gray Resin+

#### IWW-4-D-GR



#### IWW-4-D-WH



Designer White Resin\* / Resin+

#### Culinary Tools included (CKT-12)



<sup>†</sup> The Upper Deck requires a 1/4" clearance below the surface of the countertop. If the countertop thickness is 3/4" or less, Walnut or Bamboo Upper Deck sections will not have the clearance to function above the Upper Tier Culinary Tools

## Upper Deck.

Cover set UD-4-2P-WA/GT/BA/GR/WH Walnut, Graphite, Bamboo, Gray or White Resin





Sections Walnut, Graphite, Bamboo, Gray or White Resin



# Specifications

Double bowl Users: 1 Culinary/Wash Tools included: Nine Galley Tap recommended: One Outside dimensions: 45 1/2" x 19 1/2" x 10 5/16" Interior dimensions: 44" x 17" x 10" Countertop cutout: 44 1/2" x 18" Basin area: 21 7/8", 21 7/8" x 16" Minimum cabinet size: 48" or 120cm

### Basin (KSO-4-D-SS)

16GA 316L stainless steel indoor/outdoor SilentArmor™ sound reduction technology Angel finish Three tier design Star™ groove pattern Center drains Drain covers included Limited Lifetime Warranty Made in the USA ASME A112.19.3/CSA B45.4 certified cUPC™ certified

## **Customize Your Galley**

dd 7-12" length dd 1-6" length dd 18" DryDock dd 12" DryDock pron front 9" depth ThinTop™ WorkTop™ \*Color coded labe

## Wash Tools included (WKT-4T)

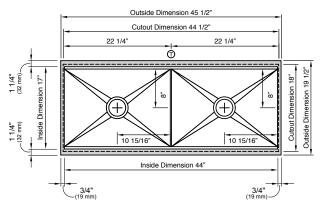
(1) Upper Tier Drying Rack 9 1/4" x 18" DR-09-U-xx (1) Lower Tier Wash Caddy 6" x 17" WC-06-L-xx

(1) Lower Tier Wash Bowl 12" x 17" WB-12-I -xx UC-06-U-xx



#### Ideal Work&WashStation<sup>™</sup> 4D THE ALLE SPECIFICATIONS

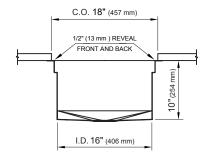
# **Tap Hole Specifications**

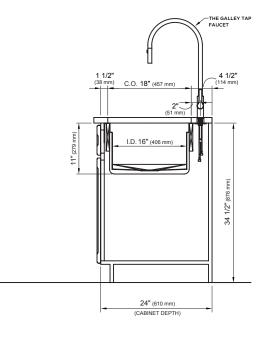


SUGGESTED GALLEY TAP PLACEMENT GUIDE

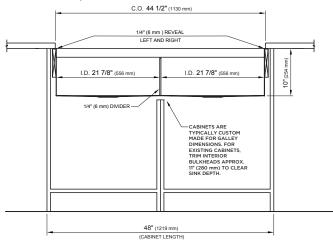
Suggested maximum inside corner radius of countertop cutout 3/8" (1) Galley Tap 1 3/8" min to 1 1/2" max hole diameter Center Tap hole diameters 2" behind cutout Note: Galley Hot & Cold Tap requires a minimum 8" clearance to center if installed to the right of the Galley Tap

Call 800.375.4255 or email customercare@thegalley.com for additional guidance on Tap and Tap Accessory placements





# **Countertop Cutout Plan**



STAINLESS STEEL COMPLIANCE ASME A112. 19.3-2008/CSA B45.4-08

WE RESERVE THE RIGHT TO MAKE REVISIONS WITHOUT NOTICE IN THE DESIGN OF PRODUCTS OR IN PACKAGING UNLESS THIS RIGHT HAS SPECIFICALLY BEEN WAIVED AT THE TIME THE ORDER IS ACCEPTED.

DWG and DXF templates available on our website: TheGalley.com/specification-library

Questions? For additional assistance, please contact The Galley's Customer Care Department at 800.375.4255