IWA 3S + DryDock 18 in stock THE

THEGALLEY REINVENT YOUR KITCHEN

IWA-3-S-DD-18-S-WA



American Black Walnut / Graphite Resin+

IWA-3-S-DD-18-S-GT



Graphite Wood Composite / Graphite Resin+

IWA-3-S-DD-18-S-BA



Natural Golden Bamboo / Exclusive Gray Resin+

IWA-3-S-DD-18-S-GR



Exclusive Gray Resin* / Resin+

IWA-3-S-DD-18-S-WH



Designer White Resin* / Resin+

Wash Tools included (WKT-4T)











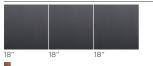
WB-12-L-xx



(1) Upper Tier Utensil Caddy 6" x 18" UC-06-U-xx

Upper Deck.

Cover set UD-3-18-3P-WA/GT/BA/GR/WH Walnut, Graphite, Bamboo, Gray or White Resin



Sections Walnut, Graphite, Bamboo, Gray or White Resin



Specifications

DryDock location: Drain side (S)

Single bowl
Users: 1
Wash Tools included: Four
DryDock Tool included: One
Galley Tap recommended: One
Outside dimensions: 51 1/2" x 19 1/2" x 2 1/16"
Interior dimensions: 50" x 17" x 2"
Countertop cutout: 50 1/2" x 18"
Minimum cabinet size: 54" or 135cm
Minimum clearance required for DryDock
below countertop: 2"

Basin (KSO-3-S-DS-18-S-SS)

16GA 316L stainless steel indoor/outdoor SilentArmor™ sound reduction technology Angel finish Three tier design Star™ groove pattern Reversible side drain Drain cover included Limited Lifetime Warranty Made in the USA ASME A112.19.3/CSA B45.4 certified cUPC™ certified

Customize Your Galley

Add 7-12" length Add 1-6" length Add 18" DryDock Add 12" DryDock depth enter drain ninTop™ orkTop™ Color coded labels ava

DryDock Tool included (DR-18)



(1) Dual Tier Drying Rack 18" x 17" DR-18-D-xx

Recommended Basin Accessories & citrine



31 1/2"

Strainer M-DRN-MSS Angel Finish 304 Stainless Ste Disposal Strainer G-DRN-MSS





Auto Strainer Angel Finish 304 Stainless Steel with Polished or Matte knob









CIT-09-WD-C

Wood Condition
+ Protect 9 oz

CIT-09-SS-C

Stainless Steel
Clean + Polish 9 oz

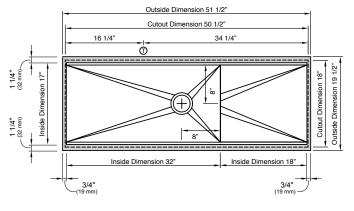


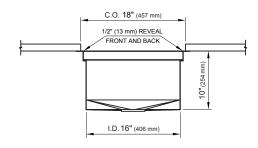


IWA 3S + DryDock. 18 in stock THEGALLE SPECIFICATIONS | Right Hand Drain Orientation



Tap Hole Specifications



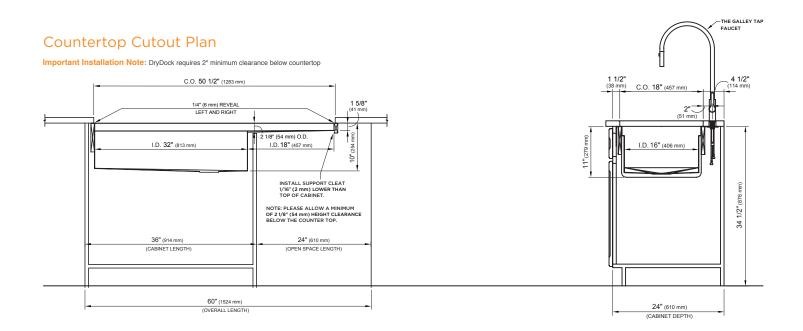


SUGGESTED GALLEY TAP PLACEMENT GUIDE

Suggested maximum inside corner radius of countertop cutout 3/8"

① Galley Tap 1 3/8" min to 1 1/2" max hole diameter
Center Tap hole diameters 2" behind cutout
Note: Galley Hot & Cold Tap requires a minimum 8" clearance to center if installed to the right of the Galley Tap Note: Tap Placements are for right hand or left hand drain orientation

Call 800.375.4255 or email **customercare@thegalley.com** for additional guidance on Tap and Tap Accessory placements



STAINLESS STEEL COMPLIANCE ASME A112. 19.3-2008/CSA B45.4-08

WE RESERVE THE RIGHT TO MAKE REVISIONS WITHOUT NOTICE IN THE DESIGN OF PRODUCTS OR IN PACKAGING UNLESS THIS RIGHT HAS SPECIFICALLY BEEN WAIVED AT THE TIME THE ORDER IS ACCEPTED.

DWG and DXF templates available on our website:

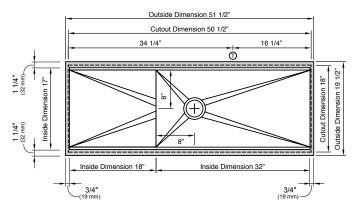
TheGalley.com/specification-library

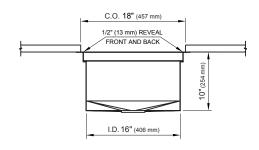
Questions? For additional assistance, please contact The Galley's Customer Care Department at 800.375.4255

IWA 3S + DryDock. 18 in stock THE



Tap Hole Specifications





SUGGESTED GALLEY TAP PLACEMENT GUIDE

Suggested maximum inside corner radius of countertop cutout 3/8"

① Galley Tap 1 3/8" min to 1 1/2" max hole diameter
Center Tap hole diameters 2" behind cutout
Note: Galley Hot & Cold Tap requires a minimum 8" clearance to center if installed to the right of the Galley Tap Note: Tap Placements are for right hand or left hand drain orientation

Call 800.375.4255 or email customercare@thegalley.com for additional guidance on Tap and Tap Accessory placements

THE GALLEY TAP Countertop Cutout Plan Important Installation Note: DryDock requires 2" minimum clearance below countertop 4 1/2" (114 mm) C.O. 50 1/2" (1283 mm) C.O. 18" (457 mm) 1 5/8" 2 1/8" (54 mm) O.D I.D. 32" (813 mm) I.D. 18" (457 mm) I.D. 16" (406 mm) NOTE: PLEASE ALLOW A MINIMUM OF 2 1/8" (54 mm) HEIGHT CLEARANCE BELOW THE COUNTER TOP. 1/2"(34 24" (610 mm) 36" (914 mm) 24" (610 mm)

STAINLESS STEEL COMPLIANCE ASME A112. 19.3-2008/CSA B45.4-08

WE RESERVE THE RIGHT TO MAKE REVISIONS WITHOUT NOTICE IN THE DESIGN OF PRODUCTS OR IN PACKAGING UNLESS THIS RIGHT HAS SPECIFICALLY BEEN WAIVED AT THE TIME THE ORDER IS ACCEPTED.

DWG and DXF templates available on our website:

TheGalley.com/specification-library

Questions? For additional assistance, please contact The Galley's Customer Care Department at 800.375.4255