# Ideal ThinTop<sup>TM</sup> Workstation. 5S THEGALLEY

### IWS-5-S-TT-WA



American Black Walnut

### **IWS-5-S-TT-GT**



Graphite Wood Composite

### **IWS-5-S-TT-BA**



Natural Golden Bamboo

### **IWS-5-S-TT-GR**



Exclusive Gray Resin\*

### IWS-5-S-TT-WH



Designer White Resin\*

### Culinary Tools included (CKT-17)



















# Upper Deck Cover set UD-5-3P-WA/GT/BA/GR/WH Walnut, Graphite, Bamboo, Gray or White Resin 18" 24" 18" (1) 18" Included in CKT Sections Walnut, Graphite, Bamboo, Gray or White Resin

### **Specifications**

Single bowl
Users: 1-2
Culinary Tools included: Eight
Galley Taps recommended: Two
Outside dimensions: 57 1/2" x 19 1/2" x 11 1/16"
Interior dimensions: 56" x 18" x 10 3/4"
Countertop cutout: 56" x 18"
Basin area: 56" x 16"
Minimum cabinet size: 60" or 150cm


### Basin (KSO-5-S-TT-SS)

16GA 316L stainless steel indoor/outdoor SilentArmor™ sound reduction technology Angel finish Three tier design Star™ groove pattern Reversible side drain Drain cover included Limited Lifetime Warranty Made in the USA ASME A112.19.3/CSA B45.4 certified cUPC™ certified

### Customize Your Galley

Add 7-12" length Add 1-6" length Add 18" DryDock Add 12" DryDock Apron front 9" depth
Center drain
WorkTop™
\*Color coded labels available

### Recommended Basin Accessories & citrine.



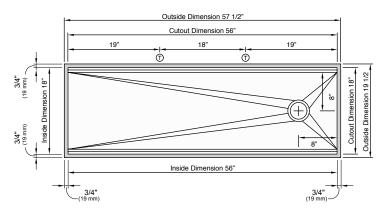
A-DRN-MSS shown

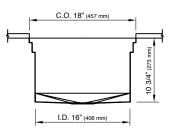
# Ideal ThinTop™ Workstation. 5S THEGAL

SPECIFICATIONS | Right Hand Drain Orientation



### Tap Hole Specifications



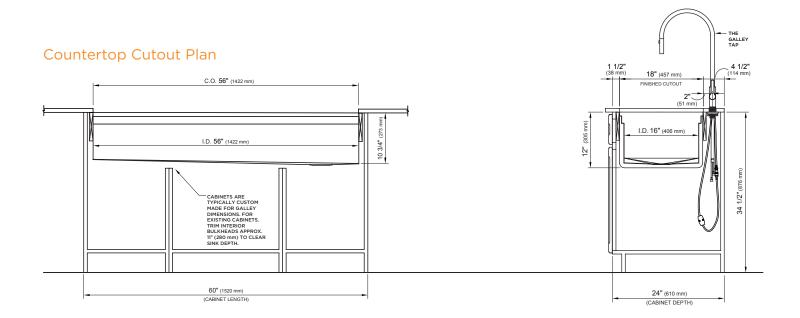


### SUGGESTED GALLEY TAP PLACEMENT GUIDE

Suggested maximum inside corner radius of countertop cutout 3/8"

① Galley Tap 1 3/8" min to 1 1/2" max hole diameter
Center Tap hole diameters 2" behind cutout
Note: Galley Hot & Cold Tap requires a minimum 8" clearance to center if installed to the right of the Galley Tap Note: Tap Placements are for right hand or left hand drain orientation

Call 800.375.4255 or email **customercare@thegalley.com** for additional guidance on Tap and Tap Accessory placements



### STAINLESS STEEL COMPLIANCE ASME A112. 19.3-2008/CSA B45.4-08

WE RESERVE THE RIGHT TO MAKE REVISIONS WITHOUT NOTICE IN THE DESIGN OF PRODUCTS OR IN PACKAGING UNLESS THIS RIGHT HAS SPECIFICALLY BEEN WAIVED AT THE TIME THE ORDER IS ACCEPTED.

DWG and DXF templates available on our website:

The Galley.com/specification-library

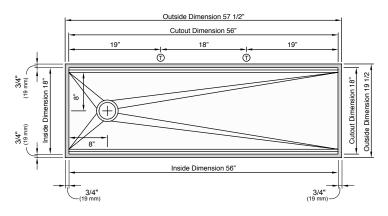
Questions? For additional assistance, please contact The Galley's Customer Care Department at 800.375.4255

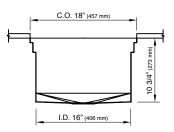
# Ideal ThinTop™ Workstation. 5S THEGAL

SPECIFICATIONS | Left Hand Drain Orientation



## Tap Hole Specifications





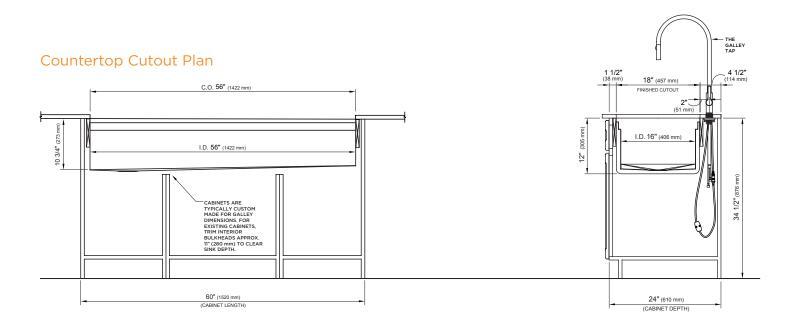
### SUGGESTED GALLEY TAP PLACEMENT GUIDE

Suggested maximum inside corner radius of countertop cutout 3/8"

① Galley Tap 1 3/8" min to 1 1/2" max hole diameter
Center Tap hole diameters 2" behind cutout
Note: Galley Hot & Cold Tap requires a minimum 8" clearance to center if installed to the right of the Galley Tap

Note: Tap Placements are for right hand or left hand drain orientation

Call 800.375.4255 or email customercare@thegalley.com for additional guidance on Tap and Tap Accessory placements



### STAINLESS STEEL COMPLIANCE ASME A112. 19.3-2008/CSA B45.4-08

WE RESERVE THE RIGHT TO MAKE REVISIONS WITHOUT NOTICE IN THE DESIGN OF PRODUCTS OR IN PACKAGING UNLESS THIS RIGHT HAS SPECIFICALLY BEEN WAIVED AT THE TIME THE ORDER IS ACCEPTED.

DWG and DXF templates available on our website:

The Galley.com/specification-library

Questions? For additional assistance, please contact The Galley's Customer Care Department at 800.375.4255