Ideal ThinTop™ WashStation™ 45 THEGALLEY

IWA-4-S-TT-WA



American Black Walnut / Graphite Resin-

IWA-4-S-TT-GT



Graphite Wood Composite / Graphite Resin-

IWA-4-S-TT-BA



Natural Golden Bamboo / Exclusive Gray Resin+

IWA-4-S-TT-GR



Exclusive Gray Resin* / Resin+

IWA-4-S-TT-WH



Designer White Resin* / Resin+

Wash Tools included (WKT-4T)



Drying Rack 9 1/4" x 18"

DR-09-U-xx







WB-12-L-xx

(1) Upper Tier Utensil Caddy 6" x 18" UC-06-U-xx

Wash Bowl 12" x 17" Utensil Cac 6" x 18"

Specifications

Single bowl

Users: 1
Wash Tools included: Four
Galley Tap recommended: One
Outside dimensions: 45 1/2" x 19 1/2" x 11 1/16"
Interior dimensions: 44" x 18" x 10 3/4"
Countertop cutout: 44" x 18"
Basin area: 44" x 16"

Minimum cabinet size: 48" or 120cm

Basin (KSO-4-S-TT-SS)

cUPC™ certified

16GA 316L stainless steel indoor/outdoor SilentArmor™ sound reduction technology Angel finish
Three tier design
Star™ groove pattern
Reversible side drain
Drain cover included
Limited Lifetime Warranty
Made in the USA
ASME A112.19.3/CSA B45.4 certified

Customiza Vaur Gallav

Add 7-12" length Add 1-6" length Add 18" DryDock Add 12" DryDock Apron front 9" depth
Center drain
WorkTop™
*Color coded labels available

Upper Deck.

Cover set UD-4-2P-WA/GT/BA/GR/WH Walnut, Graphite, Bamboo, Gray or White Resin






Sections Walnut, Graphite, Bamboo, Gray or White Resin



Recommended Basin Accessories & citrine

Bottom Grate set BG-4-S-2-SS Stainless Steel



Strainer M-DRN-MSS
Angel Finish 304 Stainless Stee

Disposal Strainer G-DRN-MSS





Auto Strainer Angel Finish 304 Stainless Steel with Polished or Matte knob









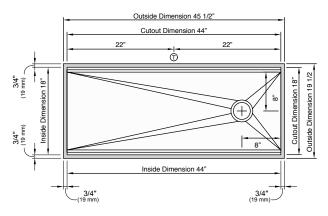
CIT-09-WD-C

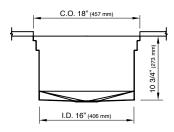
Wood Condition
+ Protect 9 oz

Stainless Steel Clean + Polish 9 oz

Ideal ThinTop™ WashStation™ 4S THEGAL SPECIFICATIONS | Right Hand Drain Orientation

Tap Hole Specifications





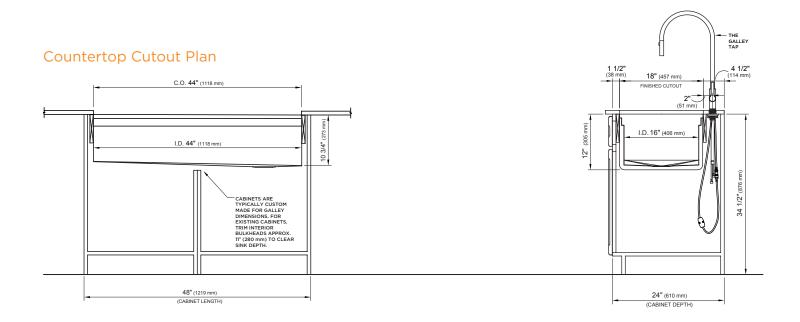
SUGGESTED GALLEY TAP PLACEMENT GUIDE

Suggested maximum inside corner radius of countertop cutout 3/8"

① Galley Tap 1 3/8" min to 1 1/2" max hole diameter
Center Tap hole diameters 2" behind cutout
Note: Galley Hot & Cold Tap requires a minimum 8" clearance to center if installed to the right of the Galley Tap

Note: Tap Placements are for right hand or left hand drain orientation

Call 800.375.4255 or email **customercare@thegalley.com** for additional guidance on Tap and Tap Accessory placements



STAINLESS STEEL COMPLIANCE ASME A112. 19.3-2008/CSA B45.4-08

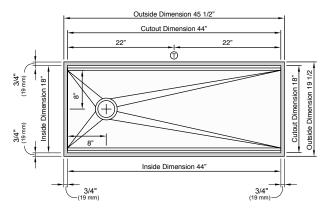
WE RESERVE THE RIGHT TO MAKE REVISIONS WITHOUT NOTICE IN THE DESIGN OF PRODUCTS OR IN PACKAGING UNLESS THIS RIGHT HAS SPECIFICALLY BEEN WAIVED AT THE TIME THE ORDER IS ACCEPTED.

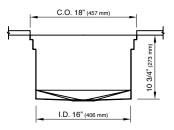
DWG and DXF templates available on our website:

TheGalley.com/specification-library

Ideal ThinTop™ WashStation™ 4S THEGAL

Tap Hole Specifications





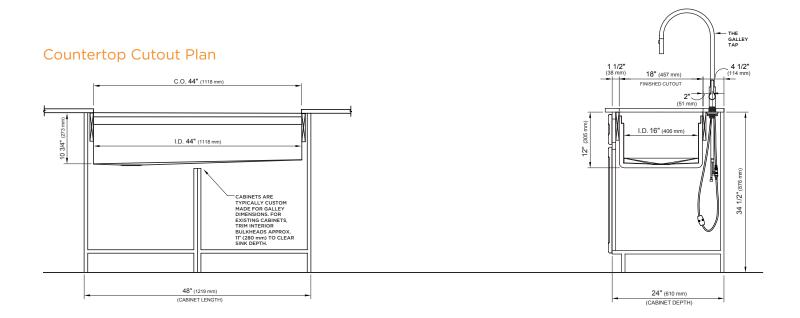
SUGGESTED GALLEY TAP PLACEMENT GUIDE

Suggested maximum inside corner radius of countertop cutout 3/8"

① Galley Tap 1 3/8" min to 1 1/2" max hole diameter
Center Tap hole diameters 2" behind cutout
Note: Galley Hot & Cold Tap requires a minimum 8" clearance to center if installed to the right of the Galley Tap

Note: Tap Placements are for right hand or left hand drain orientation

Call 800.375.4255 or email customercare@thegalley.com for additional guidance on Tap and Tap Accessory placements



STAINLESS STEEL COMPLIANCE ASME A112. 19.3-2008/CSA B45.4-08

WE RESERVE THE RIGHT TO MAKE REVISIONS WITHOUT NOTICE IN THE DESIGN OF PRODUCTS OR IN PACKAGING UNLESS THIS RIGHT HAS SPECIFICALLY BEEN WAIVED AT THE TIME THE ORDER IS ACCEPTED.

DWG and DXF templates available on our website:

TheGalley.com/specification-library