## Ideal ThinTop™ HydroStation™ THE



#### IHS-1-V-TT-WA



American Black Walnut

#### IHS-1-V-TT-GT



Graphite Wood Composite

#### IHS-1-V-TT-BA



Natural Golden Bamboo

### IHS-1-V-TT-GR



Exclusive Gray Resin

### IHS-1-V-TT-WH



Designer White Resin

## Hydro Tool included (HP-7X7)



(1) HydroPlate 7" x 7" HP-7X7-xx

### Upper Deck.

Cover set UD-1-1P-WA/GT/BA/GR/WH Walnut, Graphite, Bamboo, Gray or White Resin





## **Specifications**

Single bowl
Users: 1
Hydro Tool included: One
Galley Hot & Cold Tap recommended: One
Outside dimensions: 9" x 13 1/2" x 2 11/16"
Interior dimensions: 7 1/2" x 12" x 2 3/8"
Countertop cutout: 7 1/2" x 12"
Basin drain opening: 2"
Basin area: 6 1/2" x 12"

#### Basin (HSO-1-V-TT-SS)

16GA 316L stainless steel indoor/outdoor SilentArmor™ sound reduction technology Angel finish One tier design Star™ groove pattern Drain included Drain cover included Limited Lifetime Warranty Made in the USA ASME A112.19.3/CSA B45.4 certified cUPC™ certified

### Customize Your Galley

WorkTop™

## Basin Accessories & citrine.

Hydro Drain H-DRN-MSS Angel Finish 304 Stainless Steel



Included with HydroStation



#### CIT-09-WD-C



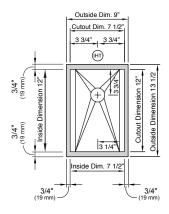
CIT-04-WD-B

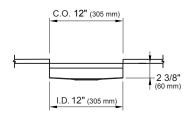


# Ideal ThinTop™ HydroStation™ THEGALL



## Tap Hole Specifications






SUGGESTED GALLEY TAP PLACEMENT GUIDE

Suggested maximum inside corner radius of countertop cutout 3/8"

Galley Hot & Cold Tap 1 3/8" min to 1 1/2" max hole diameter
Center Tap hole diameter 2" behind cutout

Call 800.375.4255 or email **customercare@thegalley.com** for additional guidance on Tap and Tap Accessory placements



STAINLESS STEEL COMPLIANCE ASME A112. 19.3-2008/CSA B45.4-08

WE RESERVE THE RIGHT TO MAKE REVISIONS WITHOUT NOTICE IN THE DESIGN OF PRODUCTS OR IN PACKAGING UNLESS THIS RIGHT HAS SPECIFICALLY BEEN WAIVED AT THE TIME THE ORDER IS ACCEPTED.

DWG and DXF templates available on our website:

TheGalley.com/specification-library