# Ideal HydroStation™ SPECIFICATIONS

# THEGALLEY.

### IHS-1-V-WA



American Black Walnut

### IHS-1-V-GT



Graphite Wood Composite

# IHS-1-V-BA



Natural Golden Bambo

#### IHS-1-V-GR



Exclusive Gray Resin

# IHS-1-V-WH



Designer White Resin

# Hydro Tool included (HP-7X7)



| (1) HydroPlate | 7" x 7" | HP-7X7-xx

# Upper Deck.

Cover set UD-1-1P-WA/GT/BA/GR/WH Walnut, Graphite, Bamboo, Gray or White Resin





# **Specifications**

Single bowl

Users: 1

Hydro Tool included: One Galley Hot & Cold Tap recommended: One

Outside dimensions: 9" x 13 1/2" x 1 15/16" Interior dimensions: 6 1/2" x 12" x 1 5/8"

Countertop cutout: 7 1/2" x 12" Basin drain opening: 2"

Basin area: 6 1/2" x 12"

#### Basin (HSO-1-V-SS)

16GA 316L stainless steel indoor/outdoor SilentArmor™ sound reduction technology Angel finish

One tier design

Star™ groove pattern

Drain included

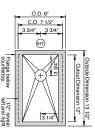
Drain cover included

Limited Lifetime Warranty

Made in the USA

ASME A112.19.3/CSA B45.4 certified

cUPC™ certified





# Customize Your Galley

ThinTop™ WorkTop™

# Basin Accessories & citrine.

Hydro Drain H-DRN-MSS Angel Finish 304 Stainless Steel



Included with HydroStation



CIT-09-WD-C



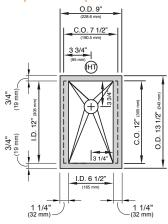
CIT-04-WD-B



# Ideal HydroStation™ SPECIFICATIONS



# Tap Hole Specifications



C.O. 12" (305 mm)


-1 5/8"
(41 mm)

#### SUGGESTED GALLEY TAP PLACEMENT GUIDE

Suggested maximum inside corner radius of countertop cutout 3/8"

Galley Hot & Cold Tap 1 3/8" min to 1 1/2" max hole diameter
Center Tap hole diameter 2" behind cutout

Call 800.375.4255 or email customercare@thegalley.com for additional guidance on Tap and Tap Accessory placements



## STAINLESS STEEL COMPLIANCE ASME A112. 19.3-2008/CSA B45.4-08

WE RESERVE THE RIGHT TO MAKE REVISIONS WITHOUT NOTICE IN THE DESIGN OF PRODUCTS OR IN PACKAGING UNLESS THIS RIGHT HAS SPECIFICALLY BEEN WAIVED AT THE TIME THE ORDER IS ACCEPTED.

DWG and DXF templates available on our website:

TheGalley.com/specification-library