Ideal BarStation, 18

IBS-18-C-WA



IBS-18-C-GT



IBS-18-C-BA



IBS-18-C-GR



Exclusive Gray Resin

IBS-18-C-WH



Designer White Resin

Bar Tools included (BKT-3T)



Section[†] 6" x 19"

UD-06-I-xx







(1) Lower Tier Mini Drying Rack 6" x 17" DR-06-L-xx

[†]The Upper Deck requires a 1/4" clearance below the surface of the countertop. If the countertop thickness is 3/4" or less, Walnut or Bamboo Upper Deck sections will not have the clearance to function above the Upper Tier Culinary Tools.

Upper Deck.

Cover set UD-18-2P-WA/GT/BA/GR/WH Walnut, Graphite, Bamboo, Gray or White Resin





Sections Walnut, Graphite, Bamboo, Gray or White Resin



Specifications

Single bowl Users: 1

Bar Tools included: Three

Galley BarTap_® recommended: One Outside dimensions: 15 1/2" x 19 1/2" x 10 5/16"

Interior dimensions: 14" x 17" x 10" Countertop cutout: 14 1/2" x 18" Basin area: 14" x 16"

Minimum cabinet size: 18" or 40cm

Basin (KSO-18-C-SS)

16GA 316L stainless steel indoor/outdoor SilentArmor™ sound reduction technology

Angel finish Three tier design Star™ groove pattern

Center drain Drain cover included

Limited Lifetime Warranty Made in the USA

ASME A112.19.3/CSA B45.4 certified

cUPC™ certified

Customize Your Galley

Recommended Basin Accessories & citrine.

Disposal Strainer G-DRN-MSS

Bottom Grate set BG-18-C-1-SS Stainless Steel



Strainer M-DRN-MSS

Auto Strainer Angel Finish 304 Stainless Steel with Polished or Matte knob









CIT-09-WD-C Wood Condition + Protect 9 oz

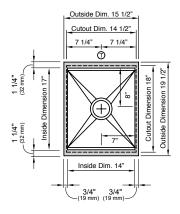
Stainless Steel Clean + Polish 9 oz



Ideal BarStation, 18



Tap Hole Specifications

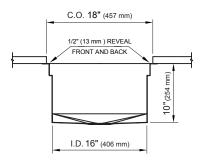



SUGGESTED GALLEY TAP PLACEMENT GUIDE

Suggested maximum inside corner radius of countertop cutout 3/8"

① Galley BarTap- 1 3/8" min to 1 1/2" max hole diameter
Center Tap hole diameters 2" behind cutout
Note: Galley Hot & Cold Tap requires a minimum 8" clearance to center if installed to the right of the Galley Tap

Call 800.375.4255 or email **customercare@thegalley.com** for additional guidance on Tap and Tap Accessory placements





STAINLESS STEEL COMPLIANCE ASME A112. 19.3-2008/CSA B45.4-08

WE RESERVE THE RIGHT TO MAKE REVISIONS WITHOUT NOTICE IN THE DESIGN OF PRODUCTS OR IN PACKAGING UNLESS THIS RIGHT HAS SPECIFICALLY BEEN WAIVED AT THE TIME THE ORDER IS ACCEPTED.

DWG and DXF templates available on our website:

TheGalley.com/specification-library